

## 📕 An American Company 🖕

We produce our products in our 200,000ft<sup>2</sup> facility located in Le Center, Minnesota, equipped with modern engineering, fabrication and assembly capabilities.



#### THREE-PHASE

We've added another portable with 3-PH capabilities.



### TÜV & EPA CERTIFIED

We take the time to engineer our products to have the certification you need.




### 7 Gallon Fuel Tank

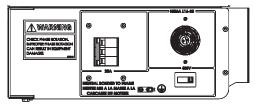
The EPA approved steel fuel tank design eliminates hydrocarbon emissions.

Receptacle Panels

208V & 240V



480V



# W6010KE-04/A W6010KE-17/A W6010KE-18/A 5,000 RUNNING WATTS

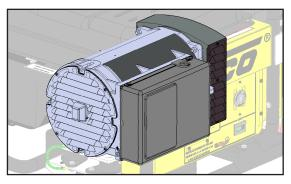
<u>Rugged Steel Design</u>



## Kohler Industrial Diesel Engine







# **SPECIFICATIONS**

## ENGINE

ENGINE BRAND	Kohler
ENGINE MODEL	KD440
ENGINE STARTER	ELECTRIC
ENGINE SPEED	3600 RPM
ENGINE CYLINDERS	SINGLE
DISPLACEMENT/TYPE	440 CC / OHV
FREQUENCY REGULATION <sup>(1)</sup>	+/-1.5%
LOW OIL PROTECTION	standard
RECOMMENDED OIL <sup>(2)</sup>	5W-40
OIL CAPACITY	1.3 QT
FUEL TANK	7 GAL
FUEL GAUGE	YES
FULL LOAD RUN TIME <sup>(3)</sup>	14 HOURS
FUEL CONSUMPTION 100% 75% 50% 0%	GAL/HR 0.50 0.39 0.30 0.18
BATTERY SIZE <sup>(4)</sup>	BCI GROUP U1 300CCA

NOTES: (1) Steady state frequency regulation. (2) The recommended oil is for normal applications. See operator's manual for the recommended oil for your needs. (3) Run time is estimated. (4) Battery not included.

# OPTIONAL ACCESSORIES

TWO-WHEEL DOLLY KIT	WITH FLAT-FREE TIRES
GENERATOR COVER	34.75″ x 25″ x 24.50″
BATTERY	BCI GROUP U1 300 CCA

# <u>SHIPPING</u>

SHIPPING DIMENSIONS (L x W x H)	35″ x 25″ x 31″
SHIP WEIGHT	268 LBS
FREIGHT CLASS	70

## ELECTRICAL


VOLTAGE	PF	STARTING WATTS	RUNNING WATTS	AMPS
120/208V	0.8	6,000	5,000	17.3
129/230V	0.8	6,000	5,000	15.7
277/480	0.8	6,000	5,000	7.5
VOLTAGE REGULATION AVR +/- 1%				
BONDED NEUTRAL YE			YES	
BRUSHED YI			YES	
MAIN CIRCUIT BREAKER 20 A			20 AMP	
120 VOLT RECEPTACLES <sup>(1)</sup> (2) NEMA 5-20 20A DUPLEX (GFCI)				
FULL POWER RECEPTACLES 208 - 240V 480V		ACLES	30 AMP PLUG (1) NEMA L (1) NEMA L	

NOTES: (1) Only available on the 208V and 240V models.

## GENSET

MOTOR STARTING (CODE G)	0.75 HP			
DBA @ 7 METERS	87.6			
TOTAL HARMONIC DISTORTION	< 5%			
LIFTING EYE <sup>(1)</sup>	standard			
2-WHEEL DOLLY KIT	OPTIONAL			
INSULATION	CLASS H			
PROTECTIVE ROLL FRAME	1.25" DIA. 14 GA. STEEL			
Assembled in	USA			
EPA APPROVED	YES			
CARB APPROVED	YES			
TÜV CERTIFICATION	CSA			
UNIT WARRANTY <sup>(2)</sup>	3 YEARS COMMERCIAL			
NOTES: (1) Lifting eye shipped loose. (2) For more generator warranty, see				

NOTES: (1) Lifting eye shipped loose. (2) For more generator warranty, see operator's manual.



O

Specifications are subject to change without notice.

www.wincogen.com