

Rugged Design_o
Durable enclosure with powder coat paint





Brushless Industrial Genenda



An American Company
We produce our products in our 200,000ft² facility located in Le Center, Minnesota, equipped with modern engineering, fabrication and assembly capabilities.



Full Load Tested

Every generator is 100% load tested



DSE 7310 Controller

Provides immediate performance information



Coolant Heater

120V in-line Hotstart coolant heater with thermostat



Battery Charger

5 Amp, smart marine charger standard



TÜV Certified

The design, construction, and performance of our stationary generators conform to UL2200 & CSA standards



SPECIFICATIONS

ELECTRICAL

	PRI			ME STANDBY										
			LP			NG			LP			NG		MLCB
VOLTS	PF	WATTS	KVA	AMPS	WATTS	KVA	AMPS	WATTS	KVA	AMPS	WATTS	KVA	AMPS	AMPS
120/240 1-PH	1.0	25,200	25	105	24,300	24	101	27,000	27	112	26,000	26	108	125
120/208 3-PH	0.8	25,200	31	87	24,300	30	84	28,000	35	97	27,000	33.7	93	100
120/240 3-PH	0.8	25,200	31	75	24,300	30	73	28,000	35	84	27,000	33.7	81	100
277/480 3-PH	0.8	25,200	31	38	24,300	30	36	28,000	35	42	27,000	33.7	40	45
346/600 3-PH	0.8	25,200	31	30	24,300	30	29	28,000	35	33	27,000	33.7	32	45

ENGINE

ENGINE MANUFACTURER	FORD		
ENGINE MODEL	MSG-425		
ENGINE STARTER	12V ELECTRIC		
ENGINE SPEED	1800 RPM		
ENGINE CYLINDERS	4		
HP RATING			
NG LP	47 49		
FREQUENCY	60 HZ		
TORQUE			
NG	70 FT/LBS		
LP	63 FT/LBS		
ALTERNATOR	95 AMPS		
FLYWHEEL	10"		
ROTATION	CCW		
ASPIRATION	NATURAL		
EXHAUST OUTLET	3″		
BORE/STROKE	89 mm x 100 mm		
DISPLACEMENT/TYPE	2.5 L		
LOW OIL PROTECTION	STANDARD		
RECOMMENDED OIL ⁽¹⁾	5W-30 SAE		
OIL CAPACITY	7 QT		
GOVERNOR	ELECTRONIC		
COMPRESSION RATIO	9.7:1		
FAN TYPE	PUSHER		
COOLANT CAPACITY	6.6 QT		
HIGH COOLANT TEMP PROTECTION	STANDARD		
COMBUSTION AIR	67.54 CFM		
RADIATOR COOLING AIR	4420 CFM		
NOTES: (1) The recommended oil is for normal applications. See operator's			

NOTES: (1) The recommended oil is for normal applications. See operator's manual for the recommended oil for your needs.

PSS30

MOTOR STARTING (CODE G)	10 HP
DBA @ 7 METERS	75
TOTAL HARMONIC DISTORTION	< 5%
FLOATING NEUTRAL	YES
ASSEMBLED IN	USA
EPA APPROVED	YES
TÜV CERTIFICATION	UL2200
	CSA
UNIT WARRANTY ⁽¹⁾	1 YR/2000 HRS

NOTES: (1) For more generator warranty, see operator's manual.

GENERATOR END

WINDING	
SINGLE PHASE	4 LEAD
THREE PHASE	12 LEAD
	12 LLAD
WINDING NUMBER	
SINGLE PHASE	706
THREE PHASE	711
VOLTAGE REGULATION	AVR +/- 1%
AVR TYPE	AS540
TEMPERATURE RISE	125/40° C
TYPE	REVOLVING FIELD
BRUSHLESS	YES
SPEED	1800 RPM
ROTOR	2/3 PITCH
WINDINGS	100% COPPER
STATOR WINDING	
706	SINGLE LAYER CONCENTRIC
711	DOUBLE LAYER CONCENTRIC
COUPLING	DIRECT/FLEXIBLE DISC
BEARINGS	SINGLE (MAINTENANCE FREE)
EFFICIENCY PEAK	
SINGLE PHASE 1.0 PF	84.1
THREE PHASE 0.8 PF	79.4
INSULATION	CLASS H
INGRESS PROTECTION	IP23

SPECIFICATIONS

DERATES

ABOVE SEA LEVEL ⁽¹⁾	
EVERY 1,000 FT	4%
TEMPERATURE	
EVERY 10°F ABOVE 77°F	2%

Note: (1) Generator rating is based on 1,000 ft above sea level

DBA @ 7 METERS

FULL LOAD	75

FUEL

INLET PRESSURE	4-6 OZ/7-11" WATER COLUMN
FUEL INLET SIZE	3/4"
FUEL CONSUMPTION NG	
100%	306 FT ³ /HR - 321,576 BTU/HR
75%	248 FT ³ /HR - 267,524 BTU/HR
50%	191 FT ³ /HR - 205,787 BTU/HR
25%	134 FT ³ /HR - 144,050 BTU/HR
0%	71 FT ³ /HR - 82,312 BTU/HR
FUEL CONSUMPTION LP	
100%	3.6 GAL/HR - 327,600 BTU/HR
75%	2.9 GAL/HR - 263,900 BTU/HR
50%	2.25 GAL/HR - 204,750 BTU/HR
25%	1.58 GAL/HR - 143,780 BTU/HR
0%	0.90 GAL/HR - 81,900 BTU/HR

SHIPPING

SHIPPING DIMENSIONS (L x W x H)	86" x 40" x 51"
SHIP WEIGHT	1,570 LBS
FREIGHT CLASS	70

BATTERY

DC SYSTEM	12V
DC ALTERNATOR	ENGINE MOUNTED
BATTERY RACK/CABLE	INCLUDED
BATTERY CHARGER	5 AMP INCLUDED
REQUIRED BATTERY(1)	GROUP 24 650 CC

Notes: (1) Battery not included.

OPTIONAL ACCESSORIES

GENERATOR STRIP HEATER
AUTOMATIC TRANSFER SWITCH
VAPOR FUEL STRAINER
BATTERY CHARGER UPGRADE
BATTERY HEATER
NFPA110 LEVEL 1
WEBNET
LP LIQUID WITHDRAWAL

DSE 7310 CONTROLLER

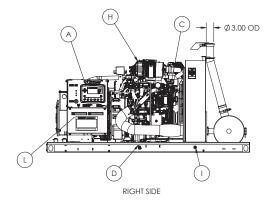
ENGINE DISPLAY/PROTECTION	
ENGINE RPM	YES
LOW OIL PRESSURE	YES
HIGH COOLANT TEMP	YES
LOW COOLANT	OPTIONAL
OVER/UNDER SPEED	YES
OVER CRANK	YES
CAN ECU SHUTDOWN	YES
ENGINE MAINTENANCE CODES	YES
GENSET DISPLAY/PROTECTION	
VOLTAGE (L-N & L-L)	YES
OVER/UNDER VOLTAGE	YES
FREQUENCY	YES
OVER/UNDER FREQUENCY	YES
AMP DISPLAY/SHUTDOWN	YES
PHASE IMBALANCE	DISABLED
KW, KVA, KVAR DISPLAY	YES
KWH, KVAH, KVARH DISPLAY	YES
GENERATOR PHASE SEQUENCE	OPTIONAL

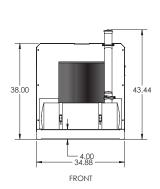
ADDITIONAL DISPLAYS/PROTECTIONS				
EXTERNAL E-STOP	CUSTOMER SUPPLIED			
BATTERY VOLTAGE	YES			
BATTERY OVER/UNDER VOLTAGE	YES			
COMMUNICATIONS				
USB CONNECTABLE	YES			
RS232/RS485	YES			
REMOTE DISPLAY PANEL	OPTIONAL			
DSE WEB NET	OPTIONAL			
ADDITIONAL FEATURES				
AUDIBLE ALARM	YES			
ENGINE EXERCISER	DISABLED			
MAINTENANCE INTERVAL TIMER	DISABLED			
LOAD SHEDDING/DUMMY	DISABLED			
CONFIGURABLE INPUTS	4 (EXPANDABLE)			
CONFIGURABLE OUTPUTS	4 (EXPANDABLE)			
EVENT LOG	250			

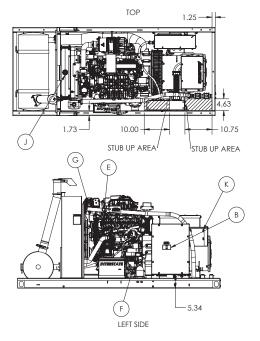
DRAWINGS

OPEN SKID

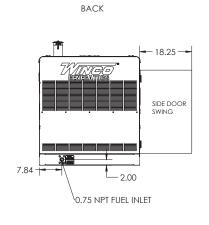
KEY COMPONENTS	
Α	ENGINE CONTROL
В	MAIN LINE CIRCUIT BREAKER
С	OIL FILL
D	OIL DRAIN
Е	OIL DIPSTICK
F	OIL FILTER
G	FUEL INLET
Н	AIR FILTER
1	COOLANT DRAIN
J	COOLANT FILL
K	AVR
L	BATTERY CHARGER

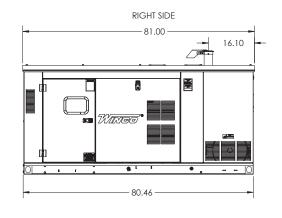


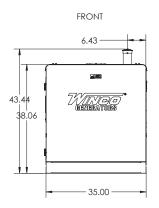


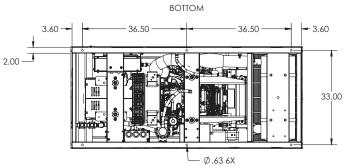


ENCLOSED









Specifications are subject to change without notice.

7/