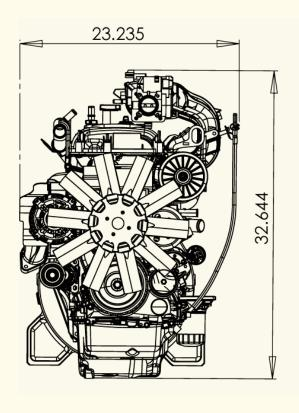
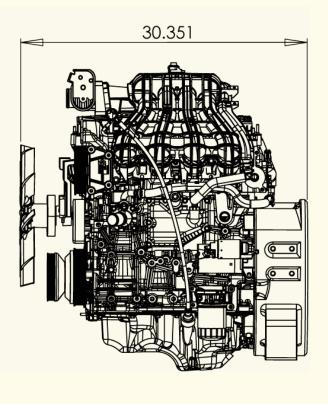
## **Installation Drawings**

#### **Front End View**

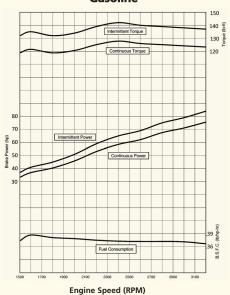
#### **Left Side View**

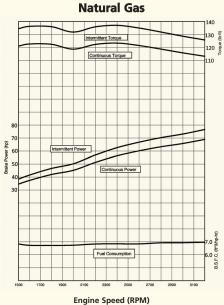




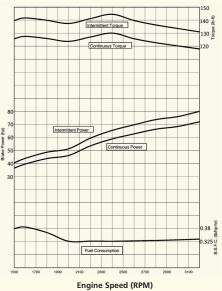
## Power Curves (corrected per SAE J1349)

#### Gasoline





#### **Liquefied Petroleum Gas**





& Components

Provided By Ford **Component Sales**  For additional information Contact:



# MSG-425 EFI

2.5 Liter 4-Cylinder



#### **Options**

#### **Engine Cooling Fans**

- 15" (381mm) diameter suction
- 15" (381mm) diameter pusher

#### **Flywheels**

- 10" (254mm) SAE over-center clutch
- flat face flywheel

#### Flywheel Housings

• SAE #4

#### **Exhaust Manifold**

• rear dump down

Power Steering Pump Wiring Harnesses Discrete Speed Switch Variable Speed Hand Throttle Variable Speed Foot Pedal Engine Mounts

- Automotive with insulators
- Open power unit

Electronic Instrument Panel, Gauges Three Way Catalyst / Muffler Standard

#### **Transmissions**

6R80 electronic shift C6 Mechanical

#### **Emissions Information**

California Air Resources Board (CARB) Environmental Protection Agency (EPA) Emission Certified Packages Available.

#### Warranty

Contact Engine Distributors, Inc for warranty details.



Powertrain Assemblies & Components Provided By Ford Component Sales

#### **Specifications**

Engine Type	I-4
Bore and Stroke	3.5"x 3.93" (89mm x 100mm)
Displacement	2.5L Liter (152.5 CID)
Compression Ratio	
Oil Capacity	
	351 Lbs. with accessories (159 Kgs.)
	L 30.3" x W 23.3" x H 32.6"
	(769 mm x 589 mm x 828 mm)

#### Gasoline (corrected per SAE J1349)

Unleaded 87 or 89 octane		
Intermittent Power	84 [HP] @ 3200rpm	(62 [kW] @ 3200rpm)
Continuous power	75 [HP] @ 3200rpm	(56 [kW] @ 3200rpm)
Intermittent Torque	137 [ft-lbs] @3200rpm	(185 [N-m] @ 3200rpm)
Continuous Torque	123 [ft-lbs] @3200rpm	(166 [N-m] @ 3200rpm)

### Natural Gas (corrected per SAE J1349)

Fuel Specification	1050 BTU/FT3	
Intermittent Power	76 [HP] @ 3200rpm	(56 [kW] @ 3200rpm)
Continuous power	68 [HP] @ 3200rpm	(50 [kW] @ 3200rpm)
Intermittent Torque	125 [ft-lbs] @3200rpm	(169 [N-m] @ 3200rpm)
Continuous Torque	113 [ft-lbs] @3200rpm	(153 [N-m] @ 3200rpm)

#### Liquefied Petroleum Gas (corrected per SAE J1349)

Fuel Specification	HD-5	
Intermittent Power	80 [HP] @ 3200rpm	(59 [kW] @ 3200rpm)
Continuous power	72 [HP] @ 3200rpm	(53 [kW] @ 3200rpm)
Intermittent Torque	131 [ft-lbs] @3200rpm	(177 [N-m] @ 3200rpm)
Continuous Torque	118 [ft-lbs] @3200rpm	(160 [N-m] @ 3200rpm)

#### Standard Features / Benefits

Set-for-life valvetrain

Deep skirted, ribbed cylinder block casting for rigidity

Aluminum AA319 cylinder block cast with the Cosworth process, including cast-in-place iron cylinder liners.

Chain driven dual camshafts with automatic tensioning system

Structural front cover and oil pan

Alternate fuel ready valvetrain components

Individual coil on plug electronic ignition

Cast aluminum camshaft cover to ensure warp-free sealing

Sintered metal connecting rods

Nodular iron crankshaft, featuring five main bearings, eight counterweights

Broadband knock sensor, calibrated for individual cylinder use

Gasoline Sequential Port Fuel Injection

Closed loop fuel control for all fuels

Electronic engine management system with built-in engine protection against detonation, high coolant temperature, low oil pressure, over speed shutdown and starter lockout

Next generation governing – discrete speeds, variable speeds, drive by wire – using the highest quality components.